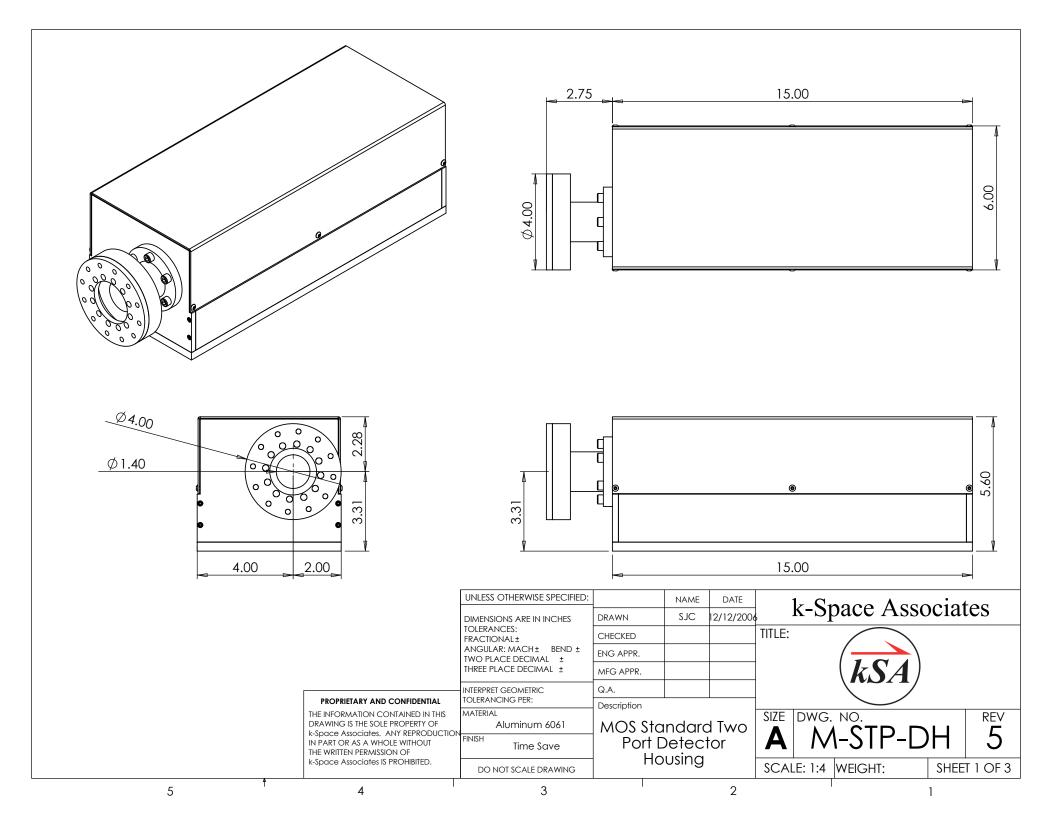
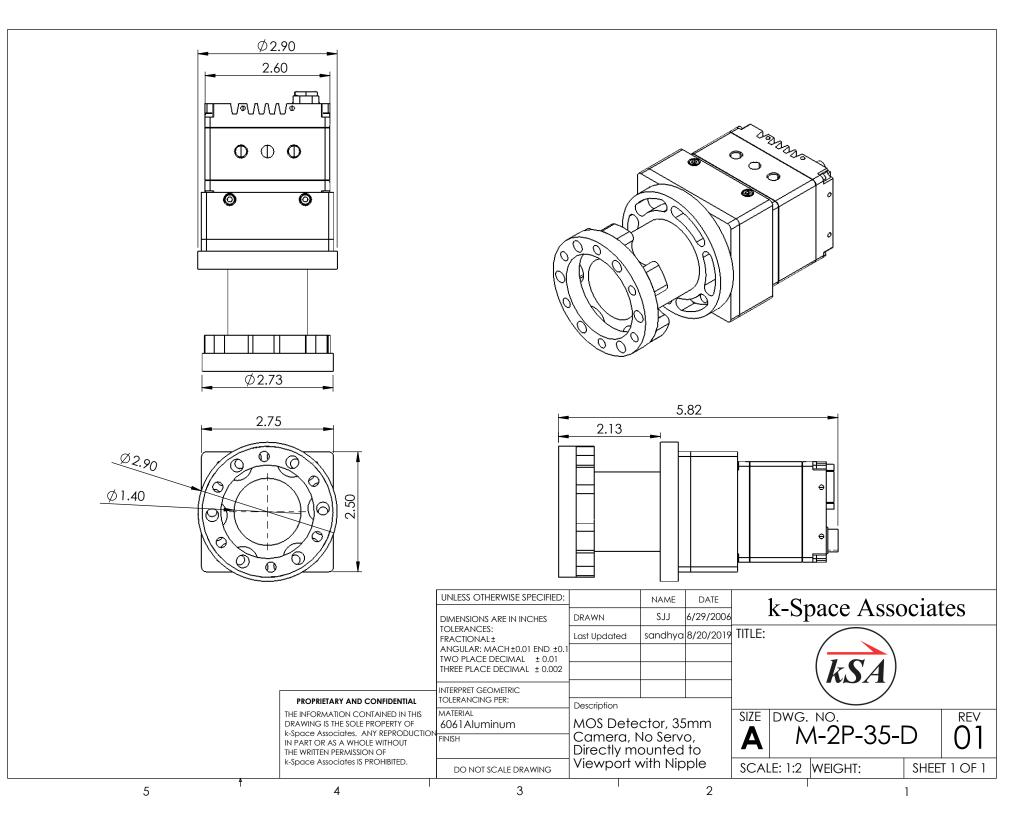


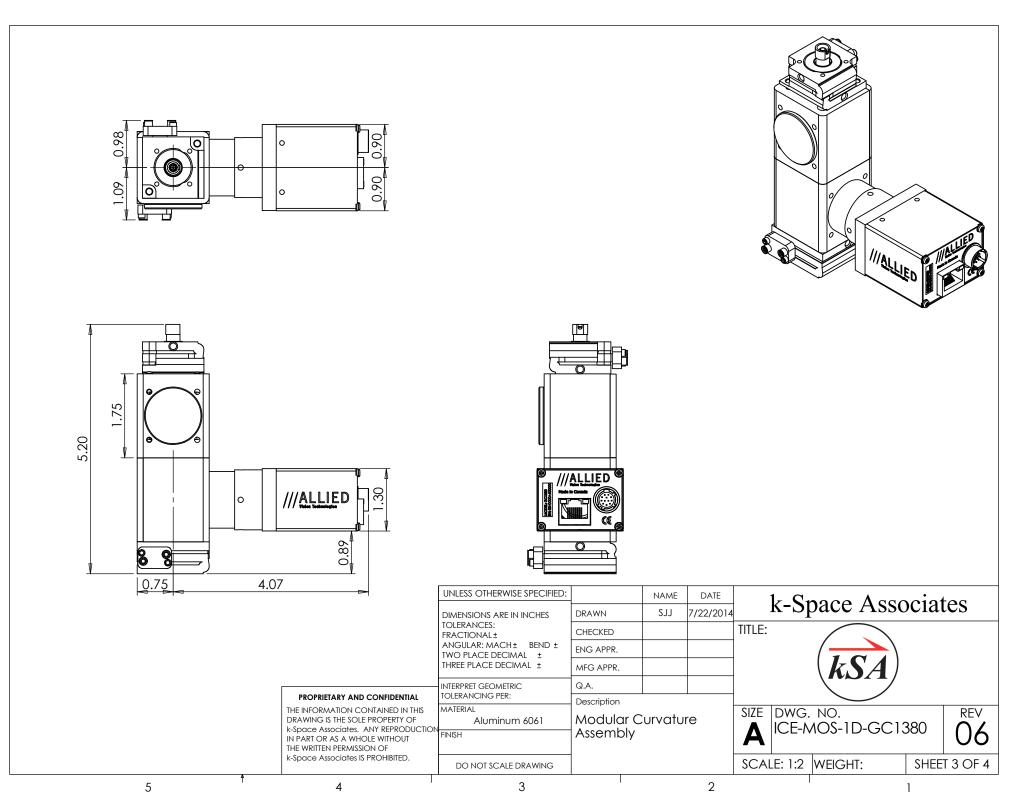
		UNLESS OTHERWISE SPECIFIED:		NAME	DATE	le Croo		aiatag	
		DIMENSIONS ARE IN INCHES	DRAWN	SJC	1/19/2007	k-Space Associates			
	TOLERANCES: FRACTIONAL±		CHECKED			TITLE:			
		ANGULAR: MACH ± BEND ± TWO PLACE DECIMAL ±	ENG APPR.						
		THREE PLACE DECIMAL ±	MFG APPR.						
ſ		INTERPRET GEOMETRIC	Q.A.						
	PROPRIETARY AND CONFIDENTIAL THE INFORMATION CONTAINED IN THIS DRAWING IS THE SOLE PROPERTY OF K-Space Associates. ANY REPRODUCTION IN PART OR AS A WHOLE WITHOUT THE WRITTEN PERMISSION OF K-Space Associates IS PROHIBITED.	TOLERANCING PER: MATERIAL FINISH Time Save	MOS Stands Two Port Las Housing				-STP-L		•
		DO NOT SCALE DRAWING				SCALE: 1:5 W	EIGHT:	SHEET 1 OF	3
	4	3	I		2	I		1	

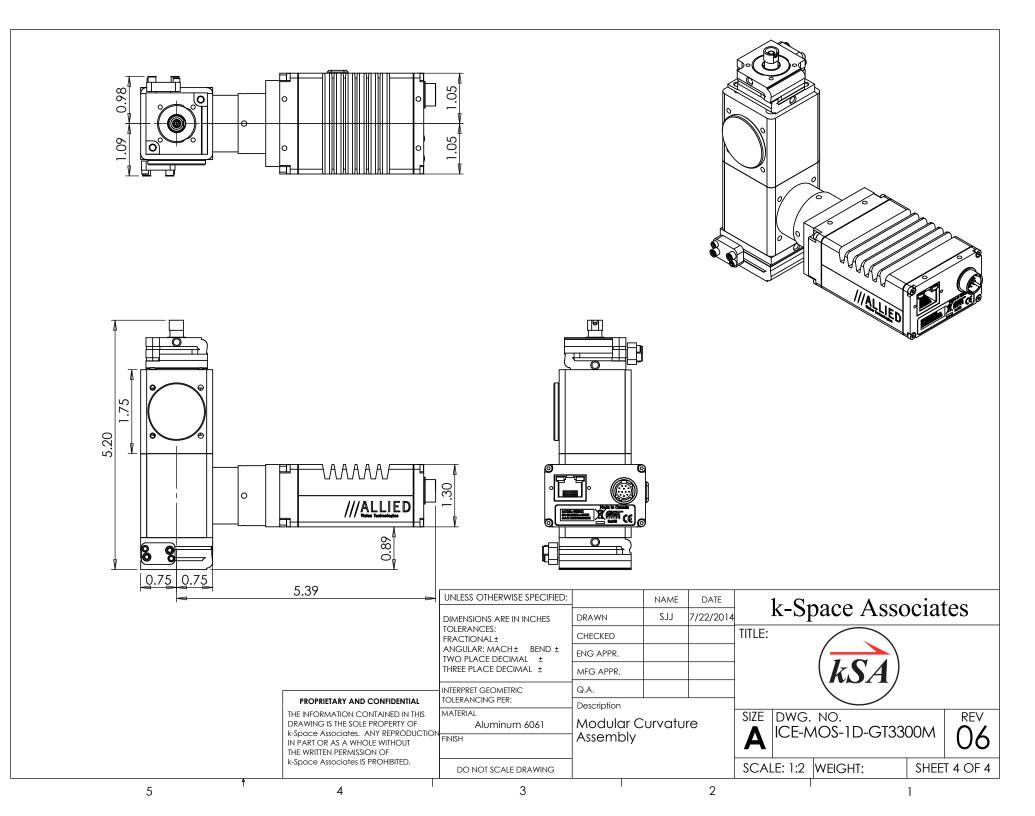
5

f

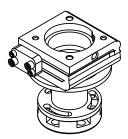




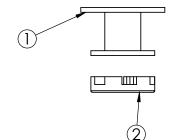




ITEM NO.	PART NUMBER	DESCRIPTION	10 Neck/QT Y.
1	CF-075-FM10	1.33" Flange Mount - 1.0" Long	1
2	AP-00032	Mounting Ring for 1.33" CF Viewport with Threads Internal	1
3	ixf1_0ti1	Stainless Steel Top Drive 1'' Kinematic Mirror Mount	1



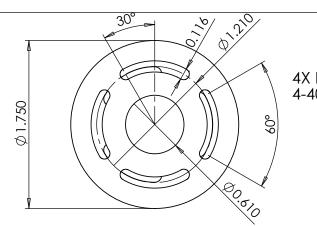




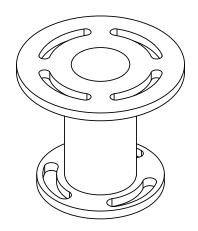
	UNLESS OTHERWISE SPECIFIED:		NAME	DATE	1 0 4
	DIMENSIONS ARE IN INCHES	DRAWN	DJG	1/13/2014	k-Space Associates
	TOLERANCES: FRACTIONAL± ANGULAR: MACH± BEND± TWO PLACE DECIMAL ±	CHECKED			TITLE:
		ENG APPR.			
	THREE PLACE DECIMAL ±	MFG APPR.			(kSA)
	INTERPRET GEOMETRIC TOLERANCING PER:	Q.A.			
PROPRIETARY AND CONFIDENTIAL THE INFORMATION CONTAINED IN THIS DRAWING IS THE SOLE PROPERTY OF k-Space Associates. ANY REPRODUCTION IN PART OR AS A WHOLE WITHOUT THE WRITTEN PERMISSION OF	MATERIAL	Description Mounting harc a 1.33" CF with Tilt Mount		are for 1.0ixf	SIZE DWG. NO. A 1_33 Mounting Assembly 08
k-Space Associates IS PROHIBITED.	DO NOT SCALE DRAWING				SCALE: 1:2 WEIGHT: SHEET 1 OF 1
4	3			2	1

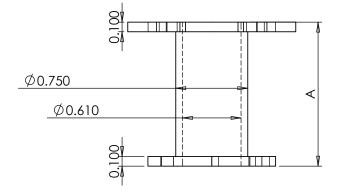
5

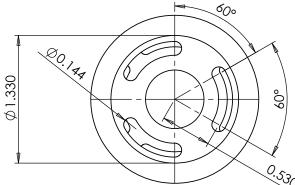
f



4X EQUALLY SPACED 4-40 CLEARANCE SLOTS







DIMENSION	CONFIGURATION/PN	LENGTH
A	CF-075-FM10	1.0"
A	CF-075-FM15	1.5"
A	CF-075-FM20	2.0"
A	CF-075-FM25	2.5"
A	CF-075-FM35	3.5"

4X EQUALLY SPACED 6-32 CLEARANCE SLOTS OFFSET FROM TOP SLOTS BY 30°

		UNLESS OTHERWISE SPECIFIED:		NAME	DATE	k Space Associates		
		DIMENSIONS ARE IN INCHES	DRAWN	DJG	9/5/2012	k-Space Associates		
0.530		TOLERANCES: ANGULAR: MACH±0.5 BEND±1 TWO PLACE DECIMAL±0.02 THREE PLACE DECIMAL±0.005	CHECKED			TITLE:		
			ENG APPR.					
			MFG APPR.			(kSA)		
		INTERPRET GEOMETRIC TOLERANCING PER:	Q.A.					
	PROPRIETARY AND CONFIDENTIAL THE INFORMATION CONTAINED IN THIS DRAWING IS THE SOLE PROPERTY OF k-Space Associates. ANY REPRODUCTION IN PART OR AS A WHOLE WITHOUT THE WRITTEN PERMISSION OF	MATERIAL Aluminum 6061	Description Flange Mount fc CF Viewport		for 1.33"	SIZE DWG. NO. CF-075-FM 06		
	k-Space Associates IS PROHIBITED.	DO NOT SCALE DRAWING				SCALE: 1:1 WEIGHT: SHEET 1 OF 1		
4 3		3			2	1		

5